smart vision lights PRODUCT DATA SHEET

ODLX300 Series LINEAR LIGHT Direct Connect

product introduction

The plug n' play design of the Direct-Connect Linear Light Series gives users tremendous flexibility without the concern for additional wiring. The ODLX300 array utilizes 12 high intensity LEDs being the longest light in the Direct-Connect Series. It also features an integrated constant current driver built into the light. Direct-Connect Series Linear Lights utilize 24VDC and can operate in continuous or strobe mode. NPN or PNP strobe triggers can be used to control the pulse of the light. Intensity of the light can be controlled via 0-10V remote analog signal or manual potentiometer. Available in standard narrow, wide, and line optics with options for all standard and some custom wavelengths. Designed to be 4x to 5x times the intensity of the standard LX300.



product features

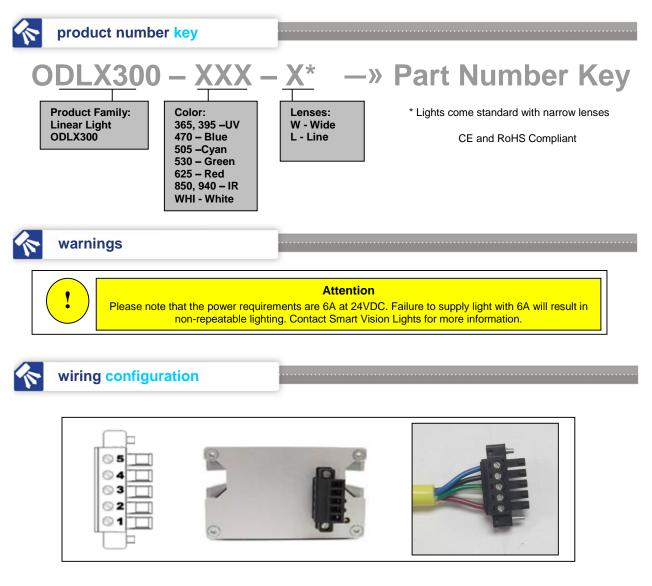


- 4-5 times Brighter Than Standard High Current LED Lights
- SafeStrobe Technology
- 5 Pin M12 Quick Disconnect
- Direct Connect Lights Together
- Driver Built In No External Wiring To A Driver
- PNP and NPN Strobe Input
- Up to 5000 Strobes Per Second
- Maximum Strobe Time 125mS
- Twelve, 1mm² Die High Current LEDs



product specifications

Electrical Input	24 VDC +/- 5%	
Current	Max. 6A draw during strobe – Max Average 600mA	
Wattage	Avg. 14.4W	
Strobe Input	PNP ► +3VDC or greater to activate. NPN ► GND (<1VDC) to activate	
PNP Line	3.7mA @ 3VDC 6.2mA @ 5VDC 12.6mA @ 10VDC 30.4mA @ 24 VDC	
NPN Line	22mA @ Common (0VDC)	
Yellow Indicator LED	LED Strobe Indicator ON = Light Active	
Green Indicator LED	ON = Power	
Strobe/Pulse Time	Max. 5000 SPS (Strobes Per Second) Max. Single Pulse = 125ms	
Potentiometer	10 turn pot – Intensity control of 10% to 100% Clockwise increases intensity	
Analog Intensity	The output is adjustable from 10 -100% of brightness by a 0 -10 VDC signal	
Connection	5 pin M12 Integral QD connector	
Daisy Chain	Up to six ODLX300	
Ambient Temperature	-20° - 50° C (-4° - 122° F)	
Lifespan	100,000 hrs	
IP Rating	IP50	
Weight	~540g	
IEC 62471 Rating	See page 6	



If Analog 0-10 VDC is not used to control light intensity; +VDC (24VDC) must be connected to Analog Input - Jumper pin 3 to pin 1				
PIN	Wire Color	Function	Signal	
5	BLUE	Ground	GND	
4	BLACK	PNP Strobe	4VDC to 30VDC for active ON	
3	GREY	Analog Intensity Control	0-10 VDC	
2	WHITE	NPN Strobe	GND for active ON	
1	BROWN	Power	+24 VDC	

+ Some cables use green with yellow stripe for 0-10V adjustment



ODLX300-XXX

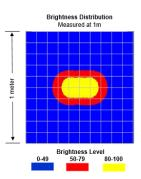
Working Distance	Pattern (80%-100% measured intensity)		
mm (inches)	mm (Inches)		
.5m (19.7")	240mm(~9") H x 100mm(~4") V		
1m (39.4")	250mm(~10") H x 220mm(~9") V		
1.5m (59")	360mm(~14") H x 360mm(~14") V		
Typical output performance		Illumination (Lux)	
Dista	70000		
Illumination measurement taken on White Lights – 6500K			


ODLX300-XXX-W

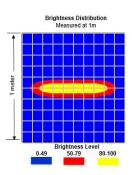
Working Distance	Pattern (80%-100% measured intensity)		
mm (inches)	mm (Inches)		
.5m (19.7")	240mm(~9") H x 180mm(~7") W		
1m (39.4")	400mm(~16") H x 350mm(~14") W		
1.5m (59")	530mm(~21") H x 540mm(~21") W		
Typical output performance		Illumination (Lux)	
Dista	31500		
Illumination measurement taken on White Lights – 6500K			

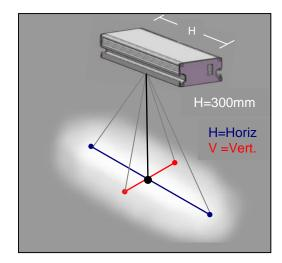
ODLX300-XXX-L

Working Distance	Pattern (80%-100% measured intensity)			
mm (inches)	mm (Inches)			
.5m (19.7")	260mm(~10") H x 100mm(~4") V			
1m (39.4")	440mm(~17") H x 190mm(~7") V			
1.5m (59")	660mm(~26") H x 300mm(12") V			
Typical output performance		Illumination (Lux)		
Dista	50000			
Illumination measurement taken on White Lights – 6500K				











.....

The ODLX series of linear lights is the brightest in the vision industry due to the heat dissipation of the housing. Lifespan and power output for LED lights are based on the junction temperature of the high current LED. The junction is the point where the light is generated inside the LED and the point of heat generation. To dissipate heat, Smart Vision Lights directly mounts high current LED's to an aluminum circuit board. The aluminum circuit board is in direct contact with ODLX series aluminum housing. This design efficiently transfers heat away from the high powered LEDs. Therefore, the ODLX series Linear Light can be run at higher current, producing an increased output due the even heat dissipation of the aluminum housing. In constant operation the housing on Smart Vision Lights ODLX series lights will run at 50 C^o in an ambient temperature of 25 C^o.



connecting lights/daisy chain

.....

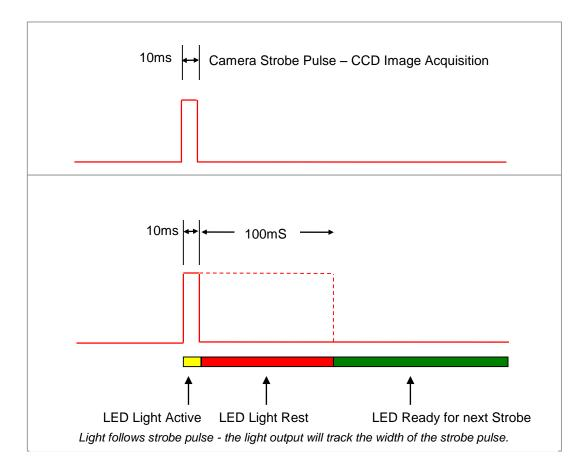


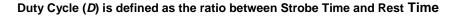




Duty Cycle on Performance of Light

All lights are pulse following





Maximum Duty Cycle for OD Light is 10% = .1

Calculating Rest Time - RT

$$RT = \frac{ST}{D}$$

$$ST is the Strobe TimeRT is the Rest TimeD is Duty Cycle$$

Example: Camera exposure of 10mS where Strobe Time is 10mS.

$$RT = \frac{10ms}{.1} = 100mS$$

Rest Time is 100ms for 10ms Strobe Time



risk group

According to IEC 62471:2006. Full documentation upon request.

Notice

Exempt Group: No photobiological hazard to eyes or skin even for continuous, unrestricted use. Applicable for wavelengths: 625 and 850.

Caution

Risk Group 1: Possibly hazardous optical radiation emitted from this product. Do not stare at operating lamp. May be harmful to eye. Safe for most applications except prolonged exposures. Applicable for wavelengths: 395, 470, 505, 530, and WHI.

Notice

Risk Group 1: UV emitted from this product. Minimize exposure to eyes and skin. Use appropriate shielding. Safe for most applications except prolonged exposures. Applicable for wavelengths: 395

Caution

Risk Group 2: UV emitted from this product. Eye or skin irritation may result from exposure. Use appropriate shielding. Does not pose optical hazard if aversion responses limit exposure. Applicable for wavelengths: 365